Environmental Product Declaration





In accordance with ISO 14025:2006 and EN 15804:2012+A2:2019/AC:2021 for:

Yale Quartus Espagnolte Handles

from

ASSA ABLOY


Programme: The International EPD® System, www.environdec.com

Programme operator: EPD International AB EPD registration number: EPD-IES-0021400 EPD Type: Product Specific 2025-04-29

Revision Date N/A

Valid until: 2030-04-29

An EPD should provide current information and may be updated if conditions change. The stated validity is therefore subject to the continued registration and publication at www.environdec.com







General information

Programme information

Programme:	The International EPD® System
Address:	EPD International AB Box 210 60 SE-100 31 Stockholm Sweden
Website:	www.environdec.com
E-mail:	info@environdec.com

Product Category Rules (F	R, LCA and independent, third-party verification PCR)
	es as the Core Product Category Rules (PCR)
Product Category Rules (PCR)	: PCR 2019:14 Construction products, version 1.3.3
c-PCR to PCR 2019:14 Buildin	g hardware (EN 17610:2022) Version: 2022-11-04
	: The Technical Committee of the International EPD System. See www.environdec.com for a Claudia A. Peña, University of Concepción, Chile. The review panel may be contacted via thom/contact.
Life Cycle Assessment (LC	CA)
LCA accountability: Marquis M	liller - Sustainable Solutions Corporation
Main Database: Sphera	
LCA Software: LCA for Expe	rts (Previously know as GaBi) v10.6
LCA/EPD Tool: ASSA ABLO	Y EMEIA EPD Generator
Third-party verification	
Independent third-party verifica	ation of the declaration and data, according to ISO 14025:2006, via:
☑ EPD verification by individua	al verifier
Third-party verifier: Jane Ander	rson, Ph.D. Jane Anderron
Approved by: The International	EPD® System
Procedure for follow-up of data	during EPD validity involves third party verifier:

The EPD owner has the sole ownership, liability, and responsibility for the EPD.

☐ Yes ☒ No

EPDs within the same product category but registered in different EPD programmes, or not compliant with EN 15804, may not be comparable. For two EPDs to be comparable, they must be based on the same PCR (including the same version number) or be based on fully-aligned PCRs or versions of PCRs; cover products with identical functions, technical performances and use (e.g. identical declared/functional units); have equivalent system boundaries and descriptions of data; apply equivalent data quality requirements, methods of data collection, and allocation methods; apply identical cut-off rules and impact assessment methods (including the same version of characterisation factors); have equivalent content declarations; and be valid at the time of comparison. For further information about comparability, see EN 15804 and ISO 14025.



Company Information

Owner of the EPD: ASSA ABLOY Cheltenham (UK)

Kingsmead Ind. Est. Princess Elizabeth Way

Cheltenham, Glos. GL51 7RE, UK

Contact: Olympia Dolla

olympia.dolla@assaabloy.com

Description of the organisation: ASSA ABLOY remains committed to the principles of the UN Global

Compact in the areas of human rights, labor, the environment, and anti-

corruption.

Product-related or management system-

related certifications:

ASSA ABLOY works hard to minimize the environmental impacts of its business activities through various corporate-wide sustainability initiatives.

To learn more, please visit:

https://www.assaabloy.com/sv/com/sustainability/sustainability-report/

Name and location of production site: Troy, Vietnam

Product Information

<u>Product name:</u> Yale Quartus Espagnolte Handles

<u>Product identification:</u> Yale Quartus Espagnolte Handles that comply with the requirements of EN13126-3, BS6375-2,

and BS EN 1670.

<u>Product description:</u> Product Name: Yale Quartus Espagnolete Handles

Product Characteristic: Inline & Offset Handles with various square drive lengths to operate

window locking mechanisms

The Yale Quartus Handle is a range of inline and offset handles for operating espagnolette and

shootbolt locking systems for windows. Additional features include:

- Right Hand, Left Hand and Inline grip styles

- Available as locking and non-locking variants

- Range of colours including White, Satin Black, Silver, Anthracite Grey, Chrome, Gold,

Champagne Gold, Brushed Stainless, Dark Chrome, Satin Chrome

<u>UN CPC code:</u> 42992

Geographical scope: Europe





LCA Information

unit:

Functional unit / declared The declaration refers to the declared unit of 1 kilogram of Window Locks and Systems, as specified in the Builders Hardware PCR. For any product group EPDs, an impact assessment was completed for each product and the highest impacts were reported as conservative representations of the product group. Product grouping was considered appropriate if the individual product impacts differed by no more than ±10% in any impact category.

Name	Value	Unit
Declared Unit	1	kg
Mass Per Product	0.3	kg
Products Required to Achieve Declared Unit	3.2166	-

Reference service life:

The reference service life of the Yale Quartus Espagnolte Handles is estimated to be 30 years. The 30 years is based on the support & service life of the Yale Quartus Espagnolte Handles and neither factual nor estimated life time.

Time representativeness:

The period under review is the full calendar year of 2023.

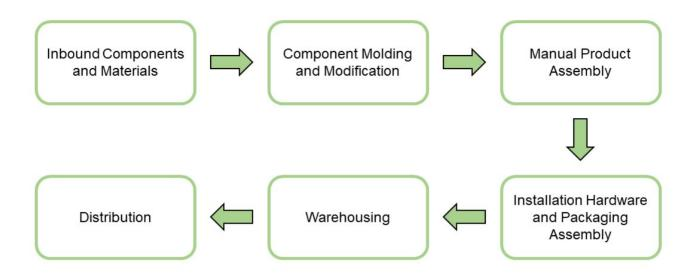
Database(s) and LCA software used:

LCA for Experts developed by Sphera was the LCA software used for the study. Primary data were collected for every process in the product system under the control of ASSA ABLOY Corporate. Secondary data from the LCA for Experts Sphera database were utilized. These data were evaluated and have temporal, geographic, and technical coverage appropriate to the scope of the Builder's Hardware product category.

Description of system boundaries:

Cradle to grave and module D (A + B + C + D)





Cut-off Criteria:

Processes whose total contribution to the final result, with respect to their mass and in relation to all considered impact categories, is less than 1% can be neglected. The sum of the neglected processes may not exceed 5% by mass and by 5% of the considered impact categories for each module. For that a documented assumption is admissible. The below activities were cut off as they met the above criteria.

- Human Activity
- Capital Equipment



	Product Stage			Proces	truction ss Stage	Use Stage				E	nd-of-L	ife Stag	e [†]	Benefits and Loads Beyond the System Boundaries			
	Raw material supply	Transport	Manufacturing	Transport from gate to the site	Construction/ installation process	Use	Maintenance	Repair	Replacement	Refurbishment	Operational energy use	Operational water use	Deconstruction /demolition	Transport	Waste processing	Disposal	Reuse-Recovery- Recycling potential
Module	A1	A2	A3	A4	A5	B1	B2	В3	B4	B5	В6	В7	C1	C2	C3	C4	D
Modules declared	Х	Х	Х	Х	Х	Х	X*	X*	X*	X*	х	X*	X*	Х	Х	Х	×
Geography	Asia	Asia	Asia	Europe	Europe	EMEIA	EMEIA	EMEIA	EMEIA	EMEIA	EMEIA	EMEIA	EMEIA	EMEIA	EMEIA	EMEIA	EMEIA
Specific data used		9%															
Variation - Products	No	ot Releva	ant														
Variation - sites	No	ot Releva	ant														

(X = Included; MND = Module Not Declared)

Content Information

The LCI method principle for the processes used in this study was attributional and no impact has been assigned to pre- or post-consumer recycled materials entering or leaving the system.

Product Components	Weight, kg	Post-consumer material, weight- %	Pre-consumer material, weight-%	Total secondary material, weight-%	Biogenic material, kg C/kg
Brass	3.22E-04	74.0%	16.0%	90.0%	-
Stainless Steel	6.56E-04	42.0%	20.0%	62.0%	-
Steel	1.78E-01	3.0%	10.0%	13.0%	-
Aluminum	0.00E+00	-	56.0%	56.0%	-
Copper	2.15E-02	-	2.0%	2.0%	-
Glass	0.00E+00	-	25.0%	25.0%	-
Electronics/Mechanics	0.00E+00	-	-	-	-
Plastics	2.99E-02	-	-	-	-
Zinc	7.59E-01	Not Specified	Not Specified	8.0%	-
Other	9.92E-03	-	-	-	-
Total	1.00E+00	-	-	-	-
Packaging Materials	Weight, kg	Post-consumer material, weight-%	Pre-consumer material, weight-%	Total secondary material, weight-%	Biogenic material, kg C/kg
Cardboard	2.20E-01	Not Specified	Not Specified	27.3%	7.41E-02
Paper	3.22E-03	-	-	-	1.08E-03
Plastics	0.00E+00	-	-	-	
Total	2.24E-01	-	-	-	7.52E-02

The product do not contain substances which exceed the limits for registration with the European Chemicals Agency regarding the "Candidate List of Substances of Very High Concern for Authorisation".

^{*} These phases are zero and may be removed from tables for formatting.

[†] This includes provision of all materials, products and energy, packaging processing and its transport, as well as waste processing up to the end-of waste state or disposal of final residues.



Additional Environmental Information

Transportation

ASSA ABLOY EMEIA products are sold globally. The assumptions used are based off of major product markets and the PCR. End users may need to adapt impacts based on their location.

Transport to Building Site (A4)								
Name	Value	Unit						
Liters of fuel	0.16	l/100km per kg						
Transport distance (Truck)	3500	km						
Capacity utilization (including empty runs)	36	%						
Gross density of products transported	-	kg/m ³						
Capacity utilization volume factor	1.00	-						

Product Installation

Yale Quartus Espagnolte Handles products are distributed through and installed by trained installation technicians, such as fabricators, carpenters etc. adhering to local/national standards and requirements.

Installation into the building (A5)							
Name	Value	Unit					
Auxiliary materials	-	kg					
Water consumption	-	m ³					
Other resources	-	kg					
Electricity consumption	0.000	kWh					
Other energy carriers	-	MJ					
Waste materials at construction site	0.224	kg					
Output substance (recycle)	0.134	kg					
Output substance (landfill)	0.045	kg					
Output substance (incineration)	0.045	kg					
Direct emissions to ambient air*, soil, and water	0.275	kg CO ₂					

Reference Service Life		
Name	Value	Unit
Reference Service Life	30	years

Product Use

The product is possible to reuse during the reference service life and can be moved from one similar window opening to another. No auxiliary or consumable materials are incurred for maintenance and usage of the product. Repairs or replacement are not usually necessary. No cleaning efforts need to be taken into consideration.

Operational Energy Use (B6)	Operational Energy Use (B6)								
Name	Value	Unit							
Water consumption (from tap, to sewer)	-	m ³							
Electricity consumption	0.0	kWh							
Other energy carriers	-	MJ							
Equipment output	-	kW							
Direct emissions to ambient air, soil, and water	-	kg							

^{*}CO2 emissions to air from disposal of packaging





Disposal

The product can be mechanically dissembled to separate the different materials. For applicable products, 95% of the metal materials used are recyclable, 42.5% of the electronics are recyclable, and 30% of the glass is recyclable. The remainder of components are disposed by sending to landfill.

Disclaimer: The results of Module A should not be used without considering the results of Module C.

End of life (C1-C4)	End of life (C1-C4)								
Name	Value	Unit							
Collected separately	0.92	kg							
Collected as mixed construction waste	0.08	kg							
Reuse	0.00	kg							
Recycling	0.92	kg							
Energy recovery	0.00	kg							
Landfilling	0.08	kg							

Re-use Phase

The majority, by weight, of window components is metal, which can be recycled. Module D is modelled to reflect the offset of virgin material production in the next product life by calculating the net benefit of the primary material process and the point of substitution recycling process.

Module D Flows		
Input	Value	Unit
Recycling potential aluminium sheet	0.00E+00	kg/kg
Recycling potential copper sheet	1.80E-02	kg/kg
Glass cullet	0.00E+00	kg/kg
EAF Steel billet / slab / bloom	1.33E-01	kg/kg
Zinc scrap elZinc - Asturiana de Laminados (D out A5)	6.49E-01	kg/kg
Plastic granulate secondary (low metal contamination)	0.00E+00	kg/kg
Corrugated Board 2018; 84,5% recycled fiber; cut-off EoL	9.61E-02	kg/kg
Outputs	Value	Unit
Aluminium ingot mix	0.00E+00	kg/kg
Brass component (EN15804 A1-A3)	-2.75E-05	kg/kg
Copper sheet mix (Europe 2015)	-1.80E-02	kg/kg
Float flat glass (open sec. material)	0.00E+00	kg/kg
Ferro nickel (29%)	-8.48E-03	kg/kg
BF Steel billet / slab / bloom	-1.33E-01	kg/kg
Zinc redistilled mix	-6.49E-01	kg/kg
Electronics scrap [Waste for recovery]	0.00E+00	kg/kg
High impact polystyrene (HIPS)	0.00E+00	kg/kg
Polyethylene low density granulate (LDPE/PE-LD)	0.00E+00	kg/kg
Corrugated board excl. paper production 2015, open paper input, average composition	-9.61E-02	kg/kg





Results of the Environmental Performance Indicators

The estimated impact results are only relative statements, which do not indicate the endpoints of the impact categories, exceeding threshold values, safety margins and/or risks.

Results shown below were calculated using EN 15804+A2 (EF 3.1) Methodology.

Parameter	Parameter	Unit	A1-A3	A4	A5	В6	C2	С3	C4	D
GWP-total	Climate change - total	kg CO2-Eq.	3.05E+00	3.85E-01	1.23E-01	0.00E+00	4.50E-03	1.42E-02	7.27E-02	-8.23E-02
GWP-fossil	Climate change, fossil	kg CO2-Eq.	3.41E+00	3.78E-01	8.03E-03	0.00E+00	4.41E-03	1.41E-02	8.92E-03	-2.74E-02
GWP-biogenic	Climate change, biogenic	kg CO2-Eq.	-2.75E-01	0.00E+00	2.75E-01	0.00E+00	0.00E+00	0.00E+00	0.00E+00	0.00E+00
GWP-lulc	Climate change, land use and land use change	kg CO2-Eq.	9.56E-03	6.40E-03	2.42E-05	0.00E+00	7.48E-05	4.54E-06	7.61E-06	-1.41E-03
ODP	Ozone depletion	kg CFC-11 Eq.	9.36E-12	5.61E-14	3.35E-14	0.00E+00	6.56E-16	1.88E-13	8.06E-15	1.47E-07
AP	Acidification	Mole of H+ eq.	1.81E-02	2.42E-03	5.29E-05	0.00E+00	2.83E-05	7.07E-05	2.13E-05	6.93E-03
EP-freshwater	Eutrophication, freshwater	kg P eq.	1.93E-05	1.63E-06	3.74E-07	0.00E+00	1.90E-08	6.41E-08	1.65E-06	-8.00E-06
EP-marine	Eutrophication, marine	kg N eq.	4.30E-03	1.18E-03	2.41E-05	0.00E+00	1.38E-05	3.21E-05	1.86E-05	2.59E-03
EP-terrestrial	Eutrophication, terrestrial	Mole of N eq.	4.61E-02	1.31E-02	2.37E-04	0.00E+00	1.53E-04	3.50E-04	7.83E-05	2.80E-02
POCP	Photochemical ozone formation, human health	kg NMVOC eq.	1.23E-02	2.34E-03	7.05E-05	0.00E+00	2.74E-05	8.68E-05	4.46E-05	6.44E-03
ADP- minerals&metals	Resource use, mineral and metals	kg Sb eq.	2.92E-03	3.32E-08	8.38E-10	0.00E+00	3.88E-10	2.32E-09	1.76E-10	-1.65E-03
ADP-fossil	Resource use, fossils	MJ	5.57E+01	5.02E+00	1.17E-01	0.00E+00	5.86E-02	2.51E-01	6.22E-02	-5.00E+00
WDP	Water use	m³ world equiv.	1.39E+00	5.90E-03	8.43E-03	0.00E+00	6.89E-05	2.63E-03	2.96E-04	9.60E+00
Acronyms	use and land use change; ODP = freshwater = Eutrophication poter nutrients reaching marine end cortropospheric ozone; ADP-mineral	Water use m³ world equiv. 1.39E+00 5.90E-03 8.43E-03 0.00E+00 6.89E-05 2.63E-03 2.96E-04 9.60E+00 GWP-fossil = Global Warming Potential fossil fuels; GWP-biogenic = Global Warming Potential biogenic; GWP-luluc = Global Warming Potential land use and land use change; ODP = Depletion potential of the stratospheric ozone layer; AP = Acidification potential, Accumulated Exceedance; EP-ireshwater = Eutrophication potential, fraction of nutrients reaching freshwater end compartment; EP-marine = Eutrophication potential, fraction of nutrients reaching marine end compartment; EP-terrestrial = Eutrophication potential, Accumulated Exceedance; POCP = Formation potential of propospheric ozone; ADP-minerals&metals = Abiotic depletion potential for non-fossil resources; ADP-fossil = Abiotic depletion for fossil resources potential; WDP = Water (user) deprivation potential, deprivation-weighted water consumption								

^{*}All use phase stages have been considered and only those with non-zero values have been reported





The following table contains disclaimers from EN 15804+A2 for the impact categories used above.

ILCD classification	Indicator	Disclaimer
	Global warming potential (GWP)	None
ILCD Type 1	Depletion potential of the stratospheric ozone layer (ODP)	None
	Potential incidence of disease due to PM emissions (PM)	None
	Acidification potential, Accumulated Exceedance (AP)	None
	Eutrophication potential, Fraction of nutrients reaching freshwater end compartment (EP-freshwater)	None
ILCD Type 2	Eutrophication potential, Fraction of nutrients reaching marine end compartment (EP-marine)	None
	Eutrophication potential, Accumulated Exceedance (EP-terrestrial)	None
	Formation potential of tropospheric ozone (POCP)	None
	Potential Human exposure efficiency relative to U235 (IRP)	1
	Abiotic depletion potential for non-fossil resources (ADP-minerals&metals)	2
	Abiotic depletion potential for fossil resources (ADP-fossil)	2
ILCD Type 3	Water (user) deprivation potential, deprivation-weighted water consumption (WDP)	2
ILCD Type 3	Potential Comparative Toxic Unit for ecosystems (ETP-fw)	2
	Potential Comparative Toxic Unit for humans (HTP-c)	2
	Potential Comparative Toxic Unit for humans (HTP-nc)	2
	Potential Soil quality index (SQP)	2

Disclaimer 1 – This impact category deals mainly with the eventual impact of low dose ionizing radiation on human health of the nuclear fuel cycle. It does not consider effects due to possible nuclear accidents, occupational exposure nor due to radioactive waste disposal in underground facilities. Potential ionizing radiation from the soil, from radon and from some construction materials is also not measured by this indicator.

Disclaimer 2 – The results of this environmental impact indicator shall be used with care as the uncertainties on these results are high or as there is limited experienced with the indicator.

Results shown below were calculated using EN 15804+A2 (EF 3.1) Methodology.

Additional Mandatory Impact Assessment										
Parameter	Parameter	Unit	A1-A3	A4	A5	В6	C2	C3	C4	D
GWP-GHG	Climate change - GHG	kg CO2-Eq.	3.42E+00	3.84E-01	8.05E-03	0.00E+00	4.48E-03	1.41E-02	8.93E-03	-2.88E-02
PM	Particulate matter	Disease incidences	2.17E-07	1.06E-08	3.80E-10	0.00E+00	1.24E-10	5.89E-10	2.15E-10	1.78E-07
IR-human health	Ionising radiation, human health	kBq U235 eq.	4.15E-01	1.33E-03	8.31E-04	0.00E+00	1.55E-05	4.58E-03	1.12E-04	-2.74E-01
Ecotox	Ecotoxicity, freshwater	CTUe	2.69E+01	3.73E+00	6.74E-02	0.00E+00	4.35E-02	1.11E-01	7.55E-02	-2.48E+01
HT-cancer	Human toxicity, cancer	CTUh	2.07E-09	7.53E-11	2.52E-12	0.00E+00	8.80E-13	4.01E-12	1.72E-12	-6.50E-08
HT-non cancer	Human toxicity, non-cancer	CTUh	6.36E-08	3.38E-09	1.15E-10	0.00E+00	3.95E-11	6.72E-11	1.16E-10	-9.10E-06
LU	Land use	Pt	6.03E+01	2.47E+00	3.03E-02	0.00E+00	2.88E-02	8.81E-02	6.49E-03	-2.30E+01

^{*}All use phase stages have been considered and only those with non-zero values have been reported

Results shown below were calculated using EN 15804+A2 (EF 3.1) Methodology.

Additional Mandatory I	mpact Assessment		
Manufacturing Country	Electricity Source	GWP-GHG	Unit
Vietnam	RAS w/o CN: Electricity medium voltage, consumption mix Sphera	6.85E-01	kg CO2-Eq./kWh



Results below contain the resource use throughout the life cycle of the product.

Resource Use										
Parameter	Parameter	Unit	A1-A3	A 4	A5	В6	C2	C3	C4	D
PERE	Renewable primary energy as energy carrier	MJ	2.33E+01	4.32E-01	5.41E-01	0.00E+00	5.05E-03	1.29E-01	6.33E-03	-7.38E+00
PERM	Renewable primary energy resources as material utilization	MJ	4.26E+00	0.00E+00	-4.26E+00	0.00E+00	0.00E+00	0.00E+00	0.00E+00	0.00E+00
PERT	Total renewable primary energy resources	MJ	2.76E+01	4.32E-01	-3.72E+00	0.00E+00	5.05E-03	1.29E-01	6.33E-03	-7.38E+00
PENRE	Nonrenewable primary energy as energy carrier	MJ	5.57E+01	5.02E+00	1.17E-01	0.00E+00	5.86E-02	2.51E-01	6.22E-02	-5.00E+00
PENRM	Nonrenewable primary energy as material utilization	MJ	1.05E+00	0.00E+00	0.00E+00	0.00E+00	0.00E+00	0.00E+00	-1.05E+00	0.00E+00
PENRT	Total non-renewable primary energy	MJ	5.68E+01	5.02E+00	1.17E-01	0.00E+00	5.86E-02	2.51E-01	-9.86E-01	-5.00E+00
SM	Use of secondary material	kg	8.44E-02	0.00E+00	0.00E+00	0.00E+00	0.00E+00	0.00E+00	0.00E+00	0.00E+00
RSF	Use of renewable secondary fuels	MJ	1.73E-23	0.00E+00	0.00E+00	0.00E+00	0.00E+00	0.00E+00	0.00E+00	0.00E+00
NRSF	Use of nonrenewable secondary fuels	MJ	2.03E-22	0.00E+00	0.00E+00	0.00E+00	0.00E+00	0.00E+00	0.00E+00	0.00E+00
FW	Use of net fresh water	m ³	3.06E-02	4.82E-04	2.08E-04	0.00E+00	5.63E-06	1.07E-04	8.99E-06	2.26E-01
PERE = Use of renewable primary energy excluding renewable primary energy resources used as raw materials; PERM = Use of renewable primary energy resources; used as raw materials; PERT = Total use of renewable primary energy resources; PENRE = Use of non-renewable primary energy excluding non-renewable primary energy resources used as raw materials; PENRM = Use of non-renewable primary energy resources; SM = Use of secondary material; RSF renewable secondary fuels; NRSF = Use of non-renewable secondary fuels; FW = Use of net fresh water					wable ergy					

^{*}All use phase stages have been considered and only those with non-zero values have been reported

Results below contain the output flows and wastes throughout the life cycle of the product.

Output Flows	and Waste Categories									
Parameter	Parameter	Unit	A1-A3	A4	A5	В6	C2	C3	C4	D
HWD	Hazardous waste disposed	kg	8.41E-07	1.92E-10	9.27E-11	0.00E+00	2.24E-12	2.61E-10	1.08E-11	-5.59E-08
NHWD	Non-hazardous waste disposed	kg	1.67E-01	8.20E-04	3.43E-02	0.00E+00	9.57E-06	1.51E-04	6.32E-02	-2.27E-01
HLRW	High-level radioactive waste	kg or m ³	4.03E-03	9.14E-06	5.44E-06	0.00E+00	1.07E-07	2.79E-05	7.53E-07	-7.15E-04
ILLRW	Intermediate- and low-level radioactive waste	kg or m ³	0.00E+00							
CRU	Components for re-use	kg	0.00E+00							
MR	Materials for recycling	kg	0.00E+00	0.00E+00	1.34E-01	0.00E+00	0.00E+00	9.22E-01	0.00E+00	0.00E+00
MER	Materials for energy recovery	kg	0.00E+00	0.00E+00	4.47E-02	0.00E+00	0.00E+00	0.00E+00	0.00E+00	0.00E+00
EE	Recovered energy exported from system	MJ	0.00E+00	0.00E+00	5.12E-01	0.00E+00	0.00E+00	0.00E+00	0.00E+00	0.00E+00

^{*}All use phase stages have been considered and only those with non-zero values have been reported





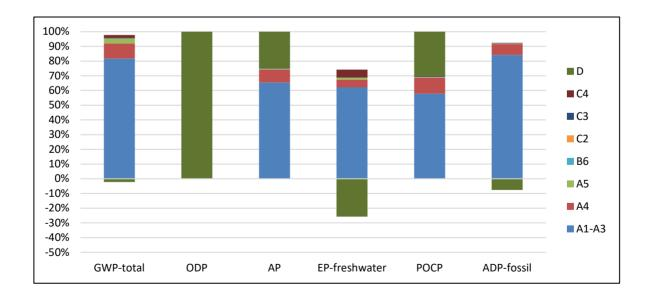
Results below contain direct greenhouse gas emissions and removals throughout the life cycle of the product.

esource Use										
Parameter	Parameter	Unit	A1-A3	A4	A5	В6	C2	C3	C4	D
BCRP	Biogenic Carbon Removal from Product	kg CO ₂	0.00E+00							
BCEP	Biogenic Carbon Emissions from Product	kg CO ₂	0.00E+00							
BCRK	Biogenic Carbon Removal from Packaging	kg CO ₂	2.75E-01	0.00E+00						
BCEK	Biogenic Carbon Emissions from Packaging	kg CO₂	0.00E+00	0.00E+00	2.75E-01	0.00E+00	0.00E+00	0.00E+00	0.00E+00	0.00E+00
BCEW	Biogenic Carbon Emissions from Combustion of Waste from Renewable Sources Used in Production Process	kg CO₂	0.00E+00							
CCE	Calcination Carbon Emissions	kg CO ₂	0.00E+00							
CCR	Carbonation Carbon Removal	kg CO₂	0.00E+00							
CWNR	Carbon Emissions from Combustion of Waste from Non-renewable Sources Used in Production Process	kg CO₂	0.00E+00							

^{*}All use phase stages have been considered and only those with non-zero values have been reported

LCA Interpretation

The raw materials, raw material transportation, and production (A1-A3) phases were the most impactful stages in the cradle-to-grave impacts. These results were influenced by the energy and resources needed to create the raw materials, electricity during manufacturing, and fuel combustion. Benefits were achieved in Module D from the recycling of metals.





Additional Environmental Information

During Manufacturing:

Environmental and Health ASSA ABLOY is committed to producing and distributing opening solutions with minimal environmental impact, where health & safety is the primary focus for all employees and

- Environmental operations, GHG, energy, water, waste, VOC, surface treatment, and H&S are being routinely monitored. Inspections, audits, and reviews are conducted periodically to ensure that applicable standards are met and environment management program effectiveness is evaluated.
- Code of Conduct covers human rights, labor practices and decent work. Management of ASSA ABLOY is aware of their environmental roles and responsibilities, providing appropriate training, supporting accountability, and recognizing outstanding performance.
- Any waste metals during machining are separated and recycled. Where applicable, the waste from the water-based painting process is delivered to waste treatment plant.

During Installation:

Environmental and Health There is no harmful emissive potential. No damage to health or impairment is expected under normal use corresponding to the intended use of the product.

Environmental Activities and Certifications:

ASSA ABLOY works hard to minimize the environmental impacts of its business activities through various corporate-wide sustainability initiatives. To learn more, please visit: https://www.assaabloy.com/sv/com/sustainability/sustainability-report/

Further Information:

ASSA ABLOY EMEA Olympia Dolla Head of Sustainability Program EMEIA olympia.dolla@assaabloy.com 3rd Floor, Dukes Court Woking, Surrey GU215BH **England**

https://www.assaabloy.com/group/en/sustainability



References

-	LCA for Experts 10.6	thinkstep.one. LCA for Experts Life Cycle Assessment version 10.6 (software).
-	ISO 14025	ISO 14025:2011-10, Environmental labels and declarations — Type III environmental declarations — Principles and procedures.
-	ISO 14040	ISO 14040:2006-07, Environmental management — Life cycle assessment — Principles and framework.
-	ISO 14044	ISO 14044:2006-10, Environmental management — Life cycle assessment — Requirements and guidelines.
-	PCR	PCR 2019:14 Construction products, version 1.3.4
-	EN 15804	EN 15804+A2:2019: Sustainability of construction works — Environmental Product Declarations — Core rules for the product category of construction product.
-	EPD International 2021	EPD International (2021) General Programme Instructions for the International EPD® System. Version 4.0.
-	EN 17610	EN 17610:2022, Building Hardware - Environmental product declarations - Product category rules complementary to EN15804 for building hardware.
-	CEN/TR 16970	CEN/TR 16970:2016, Sustainability of construction works - Guidance for the implementation of EN 15804.
-	EN 17213	EN 17213:2020, Windows and doors - Environmental Product Declarations - Product category rules for windows and pedestrian doorsets.
-	PCR 2019:14	c-PCR to PCR 2019:14 BUILDING HARDWARE (EN 17610:2022) VERSION: 2022-11-04
-	Sphera Database	Sphera, Search Life Cycle Assessment Datasets (fka GaBi), 2023 Dataset Documentation. https://sphera.com/product-sustainability-gabi-data-search/



Contact Information

Study Commissioner



ASSA ABLOY EMEA
Olympia Dolla
Head of Sustainability Program EMEIA
olympia.dolla@assaabloy.com
3rd Floor, Dukes Court
Woking, Surrey GU215BH
England
https://www.assaabloy.com/group/en/sustainability

LCA Practitioner



Sustainable Solutions Corporation 155 Railroad Plaza, Suite 203 Royersford, PA 19468 USA (+1) 610 569-1047 info@sustainablesolutionscorporation.com www.sustainablesolutionscorporation.com